RUTGERS

Camden

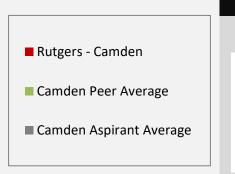
Newark

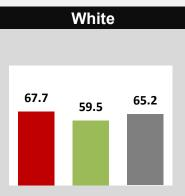
New Brunswick

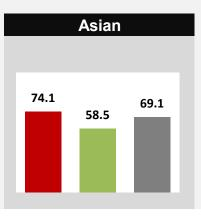
Back to Dashboard Menu

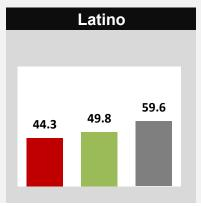
RUTGERS UNIVERSITY AND PEER INSTITUTIONS
5-YEAR GRADUATION RATES*
BACHELORS OR EQUIVALENT
FIRST-TIME, FULL-TIME DEGREE-SEEKING STUDENTS
FALL 2014 ENTERING COHORT

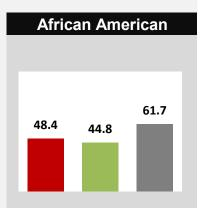
CAMDEN

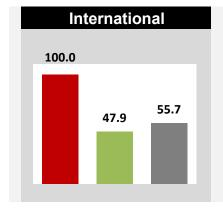


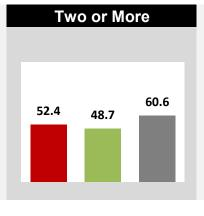


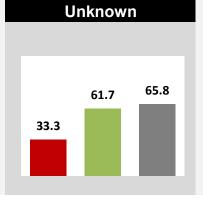


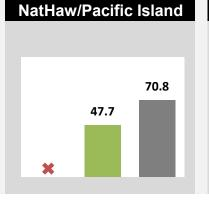


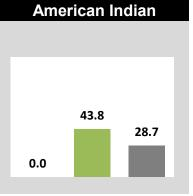












*GRS Graduation Rates are based on an adjusted cohort and may not match other graduation rate reporting. Source: Graduation Rate Survey (GRS), Integrated Postsecondary Education Data System (IPEDS)

[■] No students in cohort.

RUTGERS

Camden


Newark

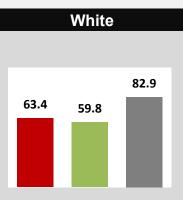
New Brunswick

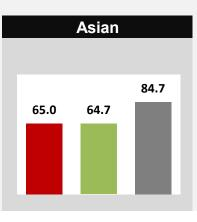
Back to Dashboard Menu

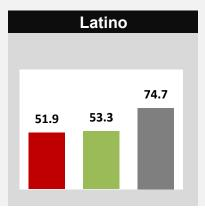
RUTGERS UNIVERSITY AND PEER INSTITUTIONS
5-YEAR GRADUATION RATES*
BACHELORS OR EQUIVALENT
FIRST-TIME, FULL-TIME DEGREE-SEEKING STUDENTS
FALL 2014 ENTERING COHORT

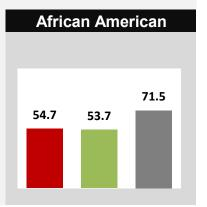
NEWARK

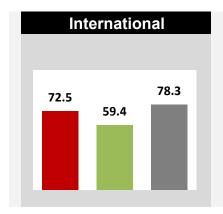




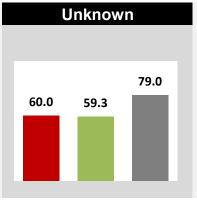


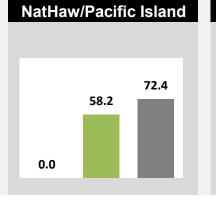


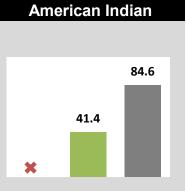












*GRS Graduation Rates are based on an adjusted cohort and may not match other graduation rate reporting. Source: Graduation Rate Survey (GRS), Integrated Postsecondary Education Data System (IPEDS)

^{*}No students in cohort.

RUTGERS

Camden

Newark

New Brunswick

Back to Dashboard Menu

RUTGERS UNIVERSITY AND PEER INSTITUTIONS
5-YEAR GRADUATION RATES*
BACHELORS OR EQUIVALENT
FIRST-TIME, FULL-TIME DEGREE-SEEKING STUDENTS
FALL 2014 ENTERING COHORT

NEW BRUNSWICK

